





**Pika SWIR** 1000-2500 nm See page 9

## **Product Catalog**

MAY 2024

## 

## **Product Catalog**

MAY 2024

#### **Table of Contents**

Pika® Hyperspectral Imaging Cameras	3
Pika UV	4
Pika L and Pika L-F	5
Pika XC2	6
Pika IR and Pika IR+	7
Pika IR-L and Pika IR-L+	8
Pika SWIR	9
Objective Lenses	10
Bio-LIF™ System	14
Fully-Integrated Airborne System	15
Airborne System	16
SpectralSight <sup>™</sup> System	18
SpectralSight <sup>™</sup> System Benchtop Conversion Kit	19
Benchtop Systems	20
Reflectance Configuration	20
Reflectance-Transmission Configuration	21
Large Samples Configurations	22
Lighting Options	23
Lighting Add-On Kits	24
Transmission Benchtop Add-On Kit	25
"Black Box" Enclosure	26
Outdoor System	27
Spectronon <sup>™</sup> Software	28
RVS Software	29
Support	30

## Hyperspectral Cameras

#### **Pika UV**

330 – 800 nm Near Ultraviolet + Visible (NUV + VIS) PAGE 4.



The Pika UV is capable of sensing in the NUV and VIS spectral range, offering unique spectral information for applications in both research and industrial settings.

RESONON

#### Pika L & Pika L-F

L: 400 – 1000 nm L-F: 420 – 980 nm Visible + Near Infrared (VNIR) PAGE 5.



The Pika L is small and lightweight, ideal for drone-based remote sensing.

The Pika L-F has a fast maximum frame rate, ideal for machine vision applications.

#### Pika XC2

400 – 1000 nm Visible + Near Infrared (VNIR) PAGE 6



The Pika XC2 is very high precision, used for cutting-edge research applications.

#### Pika IR & Pika IR+

900 – 1700 nm Near Infrared (NIR) PAGE 7



The Pika IR and Pika IR+ are fast and affordable. They are ideal for ground-based research and for machine vision applications.

#### Pika IR-L & Pika IR-L+

925 – 1700 nm Near Infrared (NIR) PAGE 8



The Pika IR-L and Pika IR-L+ are lightweight, compact imagers with very high spectral resolution. They are ideal for drone-based remote sensing applications.

#### **Pika SWIR**

1000 – 2500 nm Short-Wave Infrared (SWIR) PAGE 9



The Pika SWIR enables a wide range of applications, including mineral exploration, pharmaceutical inspection, soil characterization, and waste recycling.

#### **QUESTIONS?**

## **Pika UV**

330 – 800 nm Near Ultraviolet + Visible (NUV + VIS)



True-color image (LHS) and 360 nm image (RHS) showing "bullseye"

	Pika UV
Spectral range	330 – 800 nm
Spectral channels	255
Spectral sampling per pixel	0.46 nm
Spectral resolution (FWHM)	2.8 nm
Spatial channels	1500
Max frame rate	142 fps
Interface	USB 3.0
Weight, no lens	2.27 kg
Dimensions	230 x 107 x 85 mm
Part Number	01-10101

The Pika UV is a unique hyperspectral camera that measures ultraviolet light and the complete visible spectrum at the same time.

Resonon

Many materials that appear similar to the human eye have distinct UV signals. Plant science, entomology and ornithology are a few of the research areas where UV light plays a significant role.

#### See page 11 for objective lens options.



Pika UV Benchtop System (page 20)

NOTE: Because halogen lights do not emit below 355 nm, an additional ultraviolet light is used to augment the standard halogen line light in the benchtop system.

UV Lighting Add-On to Benchtop Kit	
Part Number	02-20304

**QUESTIONS?** 

www.resonon.com

+1-(406)-586-3356

## Pika L and Pika L-F

Visible + Near Infrared (VNIR)

**Pika L** 400 – 1000 nm



The Pika L is lightweight, compact, and cost-effective. It is ideal for drone-based remote sensing applications.

Resonon

**Pika L-F** 420 – 980 nm



The Pika L-F has a high maximum framerate (585 fps at 8-bit pixel depth) with fewer spectral and spatial channels than the Pika L.

It is designed for machine vision applications running Resonon RVS machine vision software or OEM applications. It is not an option to use with our Airborne Systems.

#### See page 11 for objective lens options.

	Pika L	Pika L-F
Spectral range	400 – 1000 nm	420 – 980 nm
Spectral channels	281	224
Spectral sampling per pixel	1.1 nm	1.1 nm
Spectral resolution (FWHM)	2.7 nm	3.1 nm
Spatial channels	900	720
Max frame rate	249 fps	585 fps (@ 8-bit)
Interface	USB 3.0	USB 3.0
Weight, no lens	0.64 kg	0.64 kg
Dimensions (with mount plate)	115 x 104 x 66 mm	115 x 104 x 66 mm
Part Number	01-10201	01-10203



Pika L Airborne Remote Sensing System (page 16)

## Pika XC2

400 – 1000 nm Visible + Near Infrared (VNIR)





The Pika XC2 has very high spatial and spectral resolutions. It is popular for laboratory and ground-based research requiring very high precision.

RESONON



Pika XC2 Outdoor System

	Pika XC2
Spectral range	400 – 1000 nm
Spectral channels	447
Spectral sampling per pixel	0.67 nm
Spectral resolution (FWHM)	1.9 nm
Spatial channels	1600
Max frame rate	165 fps
Interface	USB 3.0
Weight, no lens	2.51 kg
Dimensions	265 x 106 x 75 mm
Part Number	01-10250

See page 12 for objective lens options.





**QUESTIONS?** 

## Pika IR and Pika IR+

900 – 1700 nm Near Infrared (NIR)



The Pika IR is a high-speed, costeffective infrared imager, ideal for machine vision applications.

Resonon

Pika IR+

Pika IR



The Pika IR+ has high spatial resolution and very high spectral resolution, providing excellent data quality.

#### See page 12 for objective lens options.

	Pika IR	Pika IR+
Spectral range	900 – 1700 nm	900 – 1700 nm
Spectral channels	168	336
Spectral sampling per pixel	4.8 nm	2.4 nm
Spectral resolution (FWHM)	8.8 nm	5.6 nm
Spatial channels	320	640
Max frame rate	508 fps	240 fps
Interface	GigE	GigE
Weight, no lens	2.95 kg	2.95 kg
Dimensions	264 x 115 x 88 mm	264 x 115 x 88 mm
Part Number	01-10301	01-10302





Pika IR/IR+ Airborne UAV System (page 16)

# **RESONON**Pika IR-L and Pika IR-L+

925 – 1700 nm Near Infrared (NIR)

Pika IR-L



The Pika IR-L is a high-speed, lightweight infrared imager, ideal for drone-based remote sensing applications.

Pika IR-L+



The Pika IR-L+ has high spatial resolution and very high spectral resolution, providing outstanding data quality.

#### See page 13 for objective lens options.

	Pika IR-L	Pika IR-L+
Spectral range	925 – 1700 nm	925 – 1700 nm
Spectral channels	236	470
Spectral sampling per pixel	3.3 nm	1.6 nm
Spectral resolution (FWHM)	5.9 nm	3.8 nm
Spatial channels	320	640
Max frame rate	364 fps	176 fps
Interface	GigE	GigE
Weight, no lens	1.01 kg	1.01 kg
Dimensions	210 x 68 x 63 mm	210 x 68 x 63 mm
Part Number	01-10350	01-10351



Pika IR-L/IR-L+, part of the Fully-Integrated Airborne System (page 15)

## **Pika SWIR**



1000 – 2500 nm Short-Wave Infrared (SWIR)



The Pika SWIR is Resonon's latest hyperspectral camera.

The SWIR wavelength ranges enables a wide range of applications, including mineral exploration, pharmaceutical inspection, soil characterization, and waste recycling.

Resonon

This camera utilizes a cryogenically-cooled MCT detector. The linear cryocooler has an MTTF (Mean Time To Failure) of over 20,000 hours.

The Pika SWIR can be used in our laboratory and outdoor hyperspectral systems. Integration with Resonon's airborne system will be available in the future. For those requiring for SDK-type integration, please contact Resonon.

	Pika SWIR
Spectral range	1000 – 2500 nm
Spectral channels	245
Spectral sampling per pixel	3.1 nm
Spectral resolution (FWHM)	11.0 nm
Spatial channels	640
Max frame rate	120 fps
Interface	USB 3.0 (Frame-Grabber output)
Weight, no lens	3.98 kg
Dimensions	338.7 x 116.8 x 113.7 mm
Part Number	01-10401

#### See page 13 for objective lens options.



The Pika SWIR comes bundled with the required frame grabber, power supplies, and all cables.

**QUESTIONS?** 

www.resonon.com

## **Objective Lenses**

RESONON

Objective lenses determine the field of view for each hyperspectral camera.




#### Field of View (FOV)

The Field of View defines the long dimension of the line imaged by the hyperspectral camera, reported in units of degrees. The user can change the FOV by changing the objective lens. See the tables below to identify the lens that provides the optimal FOV for each application.

#### Instantaneous Field of View (IFOV)

The Instantaneous Field of View defines the narrow dimension of the line imaged by the hyperspectral camera, reported in units of milli-radians.



#### **Apochromatic Objective Lenses**

To help our distributors and customers better understand what an apochromatic objective lens is, and why you might need one for your imaging application, please see <u>https://resonon.com/blog-achromatic-and-apochromatic-objective-lenses</u>.

**QUESTIONS?** 

## **Objective Lenses: Specifications**

RESONON

	Part Number	Notes	FOV (degrees)	IFOV (milliradians)
<b>Pika UV</b> (pag	je 4)			
60 mm	04-40102		8.4	0.4
24 mm	04-40101	Standard on all systems	20.5	1.0
Pika L (page	5)			
70 mm	04-40207		4.3	0.17
50 mm	04-40206		6.0	0.24
25 mm	04-40503	Apochromatic (high-performance option)	12.0	0.47
23 mm	04-40205	Standard on benchtop and outdoor systems	13.1	0.52
17 mm	04-40204	Standard on airborne systems	17.6	0.71
16 mm	04-40502	Apochromatic (high-performance option)	18.2	0.75
12 mm	04-40203		24.8	1.0
8 mm	04-40501	Apochromatic (high-performance option)	36.5	1.5
8 mm	04-40202	Achromatic	36.5	1.5
6 mm	04-40201		47.4	2.0
<b>Pika L-F</b> (pag	ge 5)			
70 mm	04-40207		4.0	0.22
50 mm	04-40206		5.7	0.30
25 mm	04-40503	Apochromatic (high-performance option)	11.3	0.60
23 mm	04-40205		12.3	0.66
17 mm	04-40204		16.6	0.88
16 mm	04-40502	Apochromatic (high-performance option)	17.4	0.94
12 mm	04-40203		23.4	1.3
8 mm	04-40501	Apochromatic (high-performance option)	34.4	1.9
8 mm	04-40202	Achromatic	34.4	1.9
6 mm	04-40201		44.9	2.5

## **Objective Lenses: Specifications**

RESONON

	Part Number		Notes	FOV (degrees)	IFOV (milliradians)
<b>Pika XC2</b> (p	age 6)				
70 mm	04-40207			7.7	0.17
50 mm	04-40206			10.7	0.24
25 mm	04-40503	Apochromatic (high-	performance option)	21.2	0.47
23 mm	04-40205	Standard on benchto	op and outdoor systems	23.1	0.52
17 mm	04-40204	Standard on airborne	e systems	30.8	0.71
16 mm	04-40502	Apochromatic (high-	performance option)	30.4	0.75
12 mm	04-40203			42.7	1.0
8 mm	04-40501	Apochromatic (high-	performance option)	60.8	1.5
8 mm	04-40202	Achromatic		60.8	1.5
<b>Pika IR</b> (pag	e 7)				
100 mm	04-40305			5.5	0.3
75 mm	04-40304			7.3	0.4
50 mm	04-40303			11.0	0.6
25 mm	04-40503	Apochromatic (high-	performance option)	21.7	1.2
25 mm	04-40302	Standard on all syste	ms	21.7	1.2
16 mm	04-40502	Apochromatic (high-	performance option)	33.4	1.9
8 mm	04-40501	Apochromatic (high-	performance option)	61.9	3.8
6 mm	04-40301			77.3	5.0
Pika IR+ (pa	ige 7)				
100 mm	04-40305			5.5	0.15
75 mm	04-40304			7.3	0.2
50 mm	04-40303			11	0.3
25 mm	04-40503	Apochromatic (high-	performance option)	21.7	0.6
25 mm	04-40302	Standard on all syste	ms	21.7	0.6
16 mm	04-40502	Apochromatic (high-	performance option)	33.4	0.9
8 mm	04-40501	Apochromatic (high-	performance option)	61.9	1.9
6 mm	04-40301			77.3	2.5
QUESTIO	NS? ww	w.resonon.com	inquiry@resonon.com	+1-(406)-	<b>586-3356</b> 12

## **Objective Lenses: Specifications**

RESONON

	Part Number	Notes	FOV (degrees)	IFOV (milliradians)
<b>Pika IR-L</b> (pa	age 8)			
100 mm	04-40305		5.5	0.3
75 mm	04-40304		7.3	0.4
50 mm	04-40303		11.0	0.6
25 mm	04-40503	Apochromatic (high-performance option)	21.7	1.2
25 mm	04-40302	Standard on all systems	21.7	1.2
16 mm	04-40502	Apochromatic (high-performance option)	33.4	1.9
8 mm	04-40501	Apochromatic (high-performance option)	61.9	3.8
6 mm	04-40301		77.3	5.0
<b>Pika IR-L+ (</b> β	bage 8)			
100 mm	04-40305		5.5	0.15
75 mm	04-40304		7.3	0.2
50 mm	04-40303		11.0	0.3
25 mm	04-40503	Apochromatic (high-performance option)	21.7	0.6
25 mm	04-40302	Standard on all systems	21.7	0.6
16 mm	04-40502	Apochromatic (high-performance option)	33.4	1.9
8 mm	04-40501	Apochromatic (high-performance option)	61.9	3.8
6 mm	04-40301		77.3	2.5
<b>Pika SWIR</b> (p	bage 9)			
25 mm	04-40503	Standard on benchtop systems Apochromatic (high-performance option)	21.7	0.6
25 mm	04-40402	Throughput-optimized	21.7	0.6
16 mm	04-40502	Apochromatic (high-performance option)	33.4	0.9
8 mm	04-40501	Apochromatic (high-performance option)	62	2.0
6 mm	04-40401	Standard on outdoor systems	82	2.5

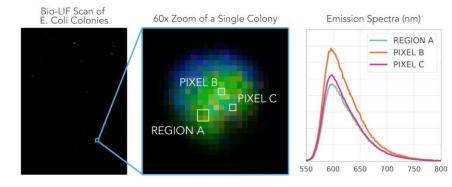
## **Bio-LIF™ System**

Hyperspectral Imaging of Laser-Induced Fluorescence

The Bio-LIF system combines Laser-Induced Fluorescence and Hyperspectral Imaging to yield unparalleled spectral resolution of emission data and insight into biological samples.

#### **Standard Kit Components:**

- 335 spectral channels for each pixel
- Automated scan routine with built-in spectral calibration and auto-exposure
- Tray carrier accepts 90mmØ dishes or standard 96-well microplates (127 x 86mm)
- 25-second scan time for an entire microplate
- Bio-LIF software (an application-specific version of Resonon's Spectronon)
  - Laptop is an optional add-on.
- High-resolution, publication-ready data



	<b>Bio-LIF</b>
Laser Excitation Wavelength	532 nm (others possible)
Spectral range	550 – 1000 nm
Spectral channels	335
Spectral resolution (FWHM)	1.9 nm
Image Resolution (pixels)	1600 x 2065
Spatial Resolution	60 µm
Signal-to-Noise Ratio (peak)	255
Weight	28.0 kg
Dimensions	692 x 470 x 279 mm
Part Number	02-20111
Laptop Computer with Bio-LIF software (optional add-on)	02-20501



Resonon

Bio-LIF system kit components

**QUESTIONS?** 

www.resonon.com

## Fully-Integrated Airborne System

Resonon is excited to announce our partnership with Vision Aerial, manufacturer of USA-made industrial drones.

NEW

#### Fully-Integrated System Components:

- Pika L, Pika IR-L, Pika IR-L+, or Pika UV Airborne System
  - Details and system components next page
- Standard Objective Lens
- <u>Vision Aerial Vector Hexacopter kit</u>:
  - Vector Hexacopter
  - Pelican transport case with custom foam insert
  - 2x Flight batteries (two used per flight)
  - High-capacity AC dual charger (1-hour charge)
  - Ground control station with internal battery
  - Mission planning software (no subscription fee)
  - 1-year manufacturer warranty

#### **Vector Add-on Options:**

- Indefinite Flight Package: 4x batteries & charger
- HereLink Blue: NDAA & TAA compliant (USA-made)
- First Person View (FPV) Pilot Camera
- Other payloads (LiDAR, Inspection, Thermal)
- Drone training (option to include along with HSI training in Bozeman or at customer site)
- Additional year of warranty

Vision Aerial Vector Hexacopter System integrated with:	Part Number	
vision Achar Vector nexacopter bystem integrated with.	US	International
Pika L Airborne Kit, 17mm Objective Lens, Single-Antenna GPS/IMU	03-30601	03-30611
Pika IR-L Airborne Kit, 25mm Objective Lens, Single-Antenna GPS/IMU	03-30602	03-30612
Pika IR-L+ Airborne Kit, 25mm Objective Lens, Single-Antenna GPS/IMU	03-30603	03-30613
Pika UV Airborne Kit, 24mm Objective Lens, Single-Antenna GPS/IMU	03-30604	03-30614
Pika L Airborne Kit, 17mm Objective Lens, Dual-Antennas GPS/IMU	03-30605	03-30615
Pika IR-L Airborne Kit, 25mm Objective Lens, Dual-Antennas GPS/IMU	03-30606	03-30616
Pika IR-L+ Airborne Kit, 25mm Objective Lens, Dual-Antennas GPS/IMU	03-30607	03-30617
Pika UV Airborne Kit, 24mm Objective Lens, Dual-Antennas GPS/IMU	03-30608	03-30618

\* Kit includes full airborne system (details next page) integrated to Vector drone, drone system components listed above, and standard objective lens.

**QUESTIONS?** 

www.resonon.com



Vector Hexacopter with a Pika L

#### ry

#### Vector Hexacopter with Pika IR-L



-RESONON

## **Airborne Systems**

Complete hyperspectral imaging systems for remote sensing. Includes all hardware and software necessary for georegistered hyperspectral data.

**NOTE**: the Airborne Systems operate independently from, and are compatible with, any aircraft that can carry the payload.

#### **Standard Kit Components:**

- Data Acquisition Unit
- Ellipse D Dual-Antennas GPS/IMU with Antennas and All Required Mounting Hardware
- Georectification Software
- Post-Processing & Analytical Software
- System Mount (UAV Standard)
- Radiometric Calibration & Calibration Target
- Protective Travel Case

#### Options (details on next page):

- M300/350 or Piloted Aircraft Mount Kit
- Ellipse N Single-Antenna GPS/IMU
- Emlid RTK Base Station and Compatible Radio (for centimetric positioning and increased orientation accuracy)
- Downwelling Irradiance Sensors
- Training Services

Airborne kit, no imager or lens, with:	Part Number
Ellipse D Dual-Antennas GPS/IMU	03-30102
Ellipse N Single-Antenna GPS/IMU	03-30101





Pika L Airborne UAV System



Pika IR-L/IR-L+ Airborne UAV System



Resonon

Complete System Weight (kg/lb)		
Pika L 苯	1.83 / 4.03	
Pika XC2	3.84 / 8.47	
Pika IR/IR+	4.33 / 9.55	
Pika IR-L/IR-L+	2.23 / 4.91	
Pika UV	3.60 / 7.93	

\* The Pika L used in the airborne system has a GigE output for reliable operation in the electronically-noisy environment found on many small UAV systems.



Pika IR-L Piloted Aircraft System

**QUESTIONS?** 

www.resonon.com

inquiry@resonon.com

# **RESONON Airborne Systems: Options**

Various options are available to tailor the airborne system for your customers needs.

#### M300/350 Integration Kit

The Pika L and Pika IR-L airborne systems are compact and lightweight, making them ideal to use with the DJI Matrice 300 and 350. The M300/350 Integration kit includes:

- A mount to attach to the DJI Dual Gimbal Mount
- A GNSS antenna mount and battery holder

#### **Piloted Aircraft Integration Kit**

Any of Resonon's imagers can be mounted to a piloted aircraft using our VIP (Vibration Isolation Pod), shown with a Pika IR-L on the previous page.

#### **GPS/IMU**

The Single-Antenna Ellipse 3N GPS/IMU is sold as an option to the baseline Ellipse 3D Dual-Antenna GPS/IMU. For details about choosing, please see <u>this guide</u>.

#### RTK (Real-Time Kinematic positioning)

The Emlid RTK base station and radio are used to generate centimetric positioning and increased orientation accuracy, providing the highest quality airborne data.

#### **Downwelling Irradiance Sensors**

Several downwelling irradiance sensors are available to fit the needs of any airborne imaging system.

#### Training

Training can be in-person or virtual. Please contact us for details.

<b>RTK and Mount Options:</b>	Part Number	Downwelling Sensor Options:	Part Number
Airborne RTK System	03-30401	UV with 6-inch Fiber	03-30301
Pika L UAV Standard Mount Kit	03-30201	UV with 2-meter Fiber	03-30302
Pika L UAV M300 Mount Kit	03-30202	UV with Direct Mount	03-30303
Pika L Piloted Mount Kit	03-30203	VNIR with 6-inch Fiber	03-30304
IR-L UAV Standard Mount Kit	03-30204	VNIR with 2-meter Fiber	03-30305
IR-L UAV M300 Mount Kit	03-30205	VNIR with Direct Mount	03-30306
IR-L Piloted Mount Kit	03-30206	IR with 6-inch Fiber	03-30307
IR/XC2/UV UAV Mount Kit	03-30207	IR with 2-meter Fiber	03-30308
IR/XC2/UV Piloted Mount Kit	03-30208	IR with Direct Mount	03-30309

**QUESTIONS?** 

www.resonon.com

# **RESONON**SpectralSight<sup>™</sup> System

Automated hyperspectral system with Resonon's Real-time Vision System (RVS) software For details about RVS and RVS Support Packages, see page 29



#### Standard Kit Components:

- RVS-Acquire License
  - RVS-Analyze and RVS-Automate Licenses available as options
- 8" x 22" Conveyor Belt System
- 115 VAC or 230 VAC Motor and Controller
- Quadrature Encoder and Cabling
- Gray, Medium-Friction Belt
  - Food-Processing Blue Belt available as an option
  - Other options possible
- Six-Fixture Halogen Flood Light
  - Halogen Line Light or Hyperspectral LED Line Light available as an option (see page 23 for details)
- Mounting Tower and Baseplate
- High-Performance Desktop Computer (Fast i9 CPU, 64GB ram, 1TB SSD HD)
- Calibration Tile and Sample Catch Container

#### **NOTE**: Computer monitor, monitor cable, keyboard and mouse are NOT included

No imager or lens is included, order separately	Part Number	
SpectralSight with Desktop Computer and Six-Fixture Halogen Flood Light	02-20108	
SpectralSight with Desktop Computer and Halogen Line Light	02-20109	Choose lighting option
SpectralSight with Desktop Computer and Hyperspectral LED Line Light	02-20110	option
SpectralSight 115 VAC Motor and Controller	02-20206	Choose either 115 or
SpectralSight 230 VAC Motor and Controller	02-20207	230 VAC
SpectralSight Gray Belt	02-20204	Choose either Gray or
SpectralSight Food-Processing Blue Belt	02-20205	Blue Belt
RVS – Acquire (perpetual license)	05-50101	
RVS – Analyze (perpetual license)	05-50102	Choose one RVS Package
RVS – Automate (perpetual license)	05-50103	

**QUESTIONS?** 

www.resonon.com

## SpectralSight<sup>™</sup> System Benchtop Conversion Kit

Resonon

Kit includes all hardware and instructions required to convert an existing Reflectance Configuration System into a SpectralSight System. **NOTE**: This kit is only compatible with new-style benchtop systems, identified by the smooth aluminum column. Old-style benchtop systems had an 80/20 column.



**NOTE**: Photo represents what benchtop system might look like after conversion kit. The Conversion kit reuses your existing light, baseplate, and column. Computer monitor, monitor cable, keyboard and mouse are also NOT included.

No imager or lens is included, order separately	Part Number	
SpectralSight Conversion Base Kit with Desktop Computer	02-20202	Base Kit
SpectralSight 115 VAC Motor and Controller	02-20206	Choose either 115
SpectralSight 230 VAC Motor and Controller	02-20207	or 230 VAC
SpectralSight Gray Belt	02-20204	Choose either Gray
SpectralSight Food-Processing Blue Belt	02-20205	or Blue Belt
RVS – Acquire (perpetual license)	05-50101	
RVS – Analyze (perpetual license)	05-50102	Choose one RVS Package
RVS – Automate (perpetual license)	05-50103	

## **Benchtop System:** Reflectance Configuration

Complete hyperspectral system designed for laboratory measurements. Includes all hardware and software to acquire and analyze hyperspectral data.

The linear translation stage holds the sample and translates across the field of view.

#### **Standard Kit Components:**

- Linear Translation Stage
- Six-Fixture Halogen Flood Light Assembly
- Mounting Tower and Baseplate
- Spectronon Software
  - Data acquisition laptop is an optional add-on

Resonon

• Calibration Tile

#### Features:

- High-capacity, sealed, linear scanning stage
- Easily adjustable imager height, light height, and light angle

#### **Options:**

- Halogen Line Light or Hyperspectral LED Line Light available as an option (see page 23 for assistance choosing)
- For a UV imager, an Ultraviolet light is needed to augment the halogen line light, which has no output < 355 nm.</li>

Benchtop Reflectance System with Ultraviolet Light

No imager or lens is included, order separately	Part Number
Benchtop Reflectance System Kit with Six-Fixture Halogen Flood Light	02-20102
Benchtop Reflectance System Kit with Halogen Line Light	02-20103
Benchtop Reflectance System Kit with Hyperspectral LED Line Light	02-20104
Benchtop Reflectance System Kit with Halogen Line light and Ultraviolet Light	02-20105
Laptop Computer with Spectronon (optional add-on)	02-20501



## **Benchtop System:** Reflectance-Transmission Configuration

Resonon

Complete hyperspectral system designed for laboratory measurements. Includes all hardware and software to acquire and analyze hyperspectral data.

Clear stage with option for reflectance (from above) and transmission (from below) lighting.

#### System Components:

- Linear Translation Stage with Clear Tray
- High-Intensity, Halogen Line Light Assembly
- Backlight Housing
- Mounting Tower and Baseplate
- Spectronon Software
  - Data acquisition laptop is an optional add-on
- Calibration Tile

#### **Features:**

- High-capacity, sealed, linear scanning stage
- Line light quickly moves between transmission and reflectance configurations
- Easily adjustable angle / height for the light (reflectance)
- Easily adjustable imager height (both configurations)

No imager or lens is included, order separately	Part Number
Benchtop Reflectance-Transmission System Kit with Halogen Line Light	02-20101
Laptop Computer with Spectronon (optional add-on)	02-20501

Transmission Configuration

Reflectance

Configuration

## **Benchtop System:** Large Sample Reflectance Configuration

Complete hyperspectral system designed for large stationary samples. Includes all hardware and software to acquire and analyze hyperspectral data.

The imager and lighting are mounted to a long-travel stage that is mounted to a tower(s). Both vertical and horizontal orientations are available.

#### **Standard Kit Components:**

- 890 mm Long-Travel Linear Translation Stage
- Six-Fixture Halogen Flood Light Assembly
- Mounting Towers and Baseplates
- Spectronon Software
  - Data acquisition laptop is an optional add-on
- Radiometric Calibration
- Calibration Standard



No imager or lens is included, order separatelyPart NumberReflectance Large Sample System Vertical<br/>Configuration with Six-Fixture Halogen Flood Light02-20106Reflectance Large Sample Horizontal Configuration<br/>with Six-Fixture Halogen Flood Light02-20107Laptop Computer with Spectronon (optional add-on)02-20501



Horizontal Orientation: Pointing Down

Resonon

## **Benchtop System:** Lighting Options

Benchtop and SpectralSight Systems are offered with three lighting options.

All three lighting options are stabilized to provide a consistent output.

#### Six-Fixture Halogen Flood Light

- Most versatile, recommended for most applications
- Default lighting option
- Provides diffuse illumination over a large area
- Best option for different surface-finishes or heights
- Only option for Large Format Systems
- Compatible with VNIR, IR, and SWIR cameras



RESONON



#### **Halogen Line Light**

- Narrow line of light
- For applications where heat may impact objects being scanned or for objects with limited height range
- Used for Reflectance/Transmission Systems
- Compatible with VNIR, IR, and SWIR cameras

#### Hyperspectral LED Line Light

- Very bright, diffuse, stable, and low heat output
- Long lifetime
- Compatible with VNIR cameras only, LEDs have reduced spectral range of 405 970 nm.



For data showing the different lighting systems outputs, see <u>here</u>.

inquiry@resonon.com

## **Benchtop System: Lighting Add-On Kits**

Each kit includes everything required to add a new lighting system to any newstyle Benchtop Reflectance System. New-style benchtop systems have a smooth aluminum column while old-style benchtop systems have an 80/20 column.

#### **Kit Components:**

- One of the following:
- Six-Fixture Halogen Flood Light c
- Halogen Line Light or
- Hyperspectral LED Line Light or
- Ultraviolet Line Light

0000

- Note: a UV light is required in addition to one of the halogen light • sources for a UV imager benchtop system
- Appropriate Power Supply and Cables

Six-Fixture Halogen Flood Light

Add-On Kit

Mounting Bracket, Hardware and Instructions



Halogen Line Light Add-On Kit



Hyperspectral LED Line Light Add-On Kit



**Ultraviolet Line Light** Add-On Kit

		Number
or	Six-Fixture Halogen Flood Light Add-On Kit	02-20301
	Halogen Line Light Add-On Kit	02-20302
	Hyperspectral LED Light Add-On Kit	02-20303
	Ultraviolet Line Light Add-On Kit	02-20304
•		

RESONON

Part

#### RESONON

### **Benchtop System:** Transmission Benchtop Add-On Kit

Kit includes all hardware and instructions required to convert an existing Reflectance Configuration System **with the Halogen Line Light option** into a Reflectance-Transmission Configuration System.

#### **Kit Components:**

- Clear Tray
- Line Light Housing Assembly for Transmission Configuration
- Mounting Brackets, Hardware and Instructions

**NOTE**: This kit is only compatible with new-style benchtop systems, identified by the smooth aluminum column. Old-style benchtop systems had an 80/20 column.



	Part Number
Transmission Benchtop Add-On Kit	02-20201

## Benchtop System: Benchtop Enclosure (The "Black Box")

Resonon

The "Black Box", created to easily eliminate unwanted ambient light without turning off the room lights, is an add-on accessory.



The "Black Box" benchtop enclosure

#### **Features:**

- The simplest means to control light incident on your sample
- Fits any standard Resonon Benchtop System
- Comes fully assembled; just pull from the box, place overtop your benchtop system, and begin acquiring data.

	Part Number
Benchtop Enclosure	02-20203

## **Outdoor System**

Complete hyperspectral system designed for outdoor measurements. Includes all hardware and software to acquire and analyze hyperspectral data.

The imager is attached to a tripod-mounted rotational scanning stage.

#### **Standard Kit Components:**

- Rotational Scanning Stage & Tripod
- Spectronon Software
  - Ruggedized laptop is available as an optional add-on)

RESONON

- Radiometric Calibration
- Calibration Target
- Power Supply
- Protective Travel Case

R	ESONON	
HV	perspectral Imaging Solutions	

No imager or lens is included, order separately	Part Number
Outdoor System Kit	02-20401
Rugged Laptop with Spectronon (optional add-on)	02-20502

**QUESTIONS?** 

www.resonon.com

inquiry@resonon.com

+1-(406)-586-3356 27

# <section-header><complex-block>

RESONON

#### Spectronon<sup>™</sup> Hyperspectral Analysis Software

Spectronon software is used to control Resonon's benchtop and outdoor hyperspectral imaging systems. Spectronon features many data processing, analysis, and visualization tools for hyperspectral datacubes and enables user-written plugins.

Spectronon comes standard with the Benchtop, Outdoor, and Airborne Systems.

The full version of Spectronon (including controls for hyperspectral cameras and systems) is available on the **downloads page** of our website, along with sample data.

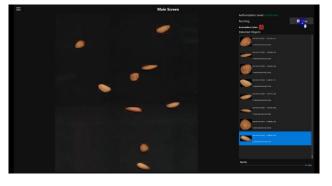
Spectronon runs on Windows 10 or 11 operating systems.

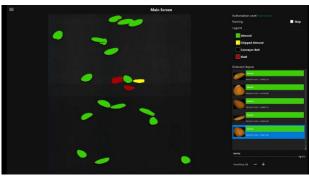
#### Software Development Kit (SDK)

Resonon provides for free a programming guidance document for integrating Resonon hyperspectral cameras using readily available SDKs in a number of different software languages and operating systems.

## RESONON Real-time Vision System (RVS) Software

RVS is available in three packages. See <u>this video</u> for more details.







#### **RVS-Acquire**

- Rapid, automatic object detection and datacube collection for each object
- Datacubes are able to be imported into Spectronon for further analysis

#### **RVS-Analyze**

All the features of RVS-Acquire plus:

- Model creation, training, and classification/regression
- Intuitive UI enables fast testing of different models and parameters for development and proof-of-concept experiments

#### **RVS-Automate**

All the features of RVS-Analyze plus:

- User-configurable socket output to provide real-time results to downstream systems
- Control sorting robots, output data to a database or create a signal based on results

#### **RVS-Automate Support Package**

- Priority support: Resonon works to ensure minimum downtime for your system
- Access to all software updates / bug fixes (made solely at Resonon's discretion)
- Remote training provided (on-site training available for additional fee)

	Part Number
RVS – Acquire (perpetual license)	05-50101
RVS – Analyze (perpetual license)	05-50102
RVS – Automate (perpetual license)	05-50103
RVS – Automate Annual Support Package (per year)	05-50104

## Support

Resonon

Resonon strives to make products that are easy-to-use and very reliable. If an issue arises with one of our products, Resonon Customer Support will work with you to solve any issues.

Please email **<u>support@resonon.com</u>** with a description of the issue and Resonon Customer Support will quickly reach out to assist you.

#### Recalibration

As with most precision instruments, Resonon recommends a wavelength and radiometric recalibration yearly, or after any rough handling or exposure to extreme temperatures. This ensures the best performance from your hyperspectral imaging system.

#### Warranty

All equipment comes with a 2-year warranty. An additional year of warranty can be purchased for 5% of the total price.

Official Terms and Conditions for Sale can be found here: <u>US</u> and <u>International</u>. Details of our Warranty and Repairs policies can be found <u>here</u>.

#### Repairs

If repairs are required, please contact us. We will issue an RMA number and provide shipping guidance. If the system is under warranty, we will repair and return it.

If the system is out of warranty and the customer is located outside of the United States, there is a \$500 evaluation fee charged in addition to the customer paying for shipping costs. The fee is due to the import/export paperwork that must be generated for the return.

If the repair costs fall within \$500, then no additional charges will apply. If the repair costs more than \$500, the overage will be invoiced to the customer when the product is returned.